

# Tetanus, reduced-strength diphtheria and acellular pertussis (Tdap)



## **Knowledge Hub Webinar**



October 2023







## **Outline**

- Disease description, clinical presentation and burden
- Vaccines: Tdap
- Immunisation schedule & transition
- Immunisation practices including AEFI
- Data management













# **Tetanus**



## **Tetanus**



- Clostridium tetani (C. tetani), are rod-shaped Gram positive bacilli
  - Found extensively in the environment (ubiquitous)
  - On exposure to oxygen, C. tetani forms spores
  - produces an exotoxin (tetanospasm) when spores germinate after entering an anaerobic environment (e.g. when enters skin through deep penetrating wound)
- Tetanospasm disseminates via blood and lymph to nervous tissue
  - Binds to ganglioside-containing receptors at nerve terminals
  - Disrupts release of GABA and glycine from Renshaw cells
  - Leads to increased muscle tone and painful spasms
  - Cannot be neutralised once bound to nerve terminals



## **Presentation of Tetanus**



### There are 4 recognised forms of Tetanus

#### **Generalised tetanus**

- Trismus (lock-jaw)
- Typical facial expression (risus sardonicus)
- Powerful muscle contractions -> opisthotonis (impairs respiration, tears muscles, breaks bones)

#### **Neonatal tetanus**

- Occurs in newborn infants
- Exposure to *C. tetani* spores through umbilical stump:
- Unsterile instruments used to cut cord, poultices, herbs, dung, used on cord
- Present 3-14 days after exposure to spores
- Infant loses ability to suck or cry, develops severe muscle spasms



#### **Cephalic tetanus**

- Affects muscles supplied by 12 cranial nerves
- Caused by injuries to head, otitis media



#### **Localised tetanus**

- Localised around wound



## **Tetanus in South Africa**



- Tetanus is a category 2 Notifiable
   Medical Condition (NMC)
- A review of all hospital admissions in the Mpumalanga province, between 1996-2000, on the case definition for NNT found that most cases occurred as a result of the cultural practice of applying cow dung or rat faeces to the umbilical stump in the neonatal period.

#### **Immunisation**

 Tetanus-toxoid (TT)-containing vaccines introduced into EPI in 1974

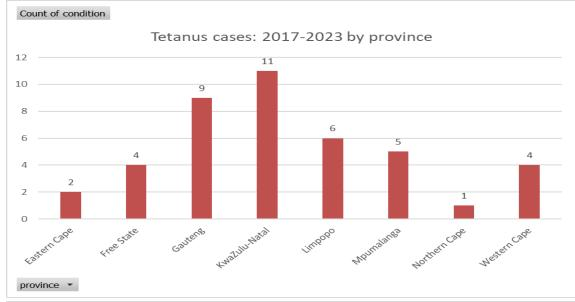
#### Administered at:

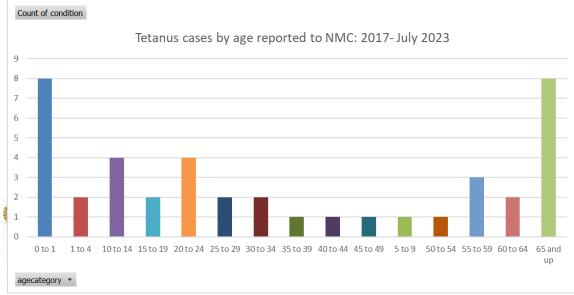
- \*6, 10 & 14 weeks (primary infant series)
- \*18 months (booster)
- School entry/ 6-years (Td) replaced with Tdap in 2024
- 12 years (Td) replaced with Tdap in 2024
- TT administered to pregnant women in antenatal clinics
- replaced with Tdap in 2024



## **Tetanus in South Africa**



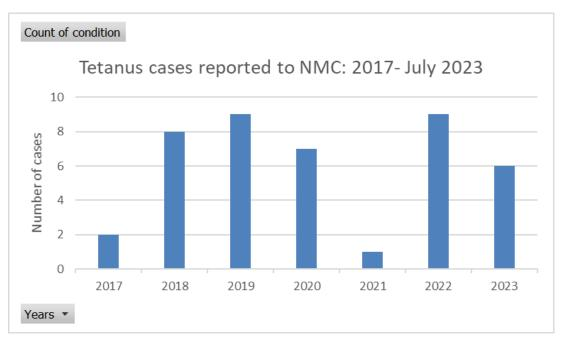




 Total of 42 cases of tetanus reported to NMC between 2017 & July 2023

#### **Neonatal tetanus:**

\*\*3 cases reported in 2022 (KZN) and 1 in 2023 (Mpumalanga)



<sup>\*</sup>NICD Communicable Diseases Communique, April 2020, Vol 19 (4)

<sup>\*\*</sup> S. Nzenze, NICD







# **Diphtheria**



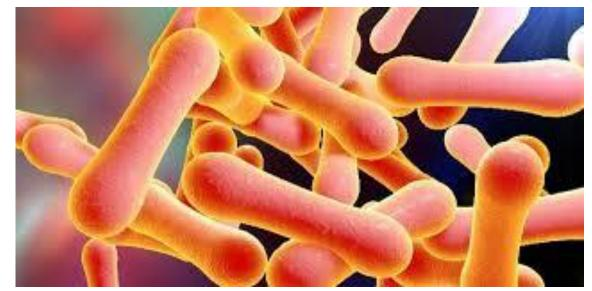
# **Diphtheria**



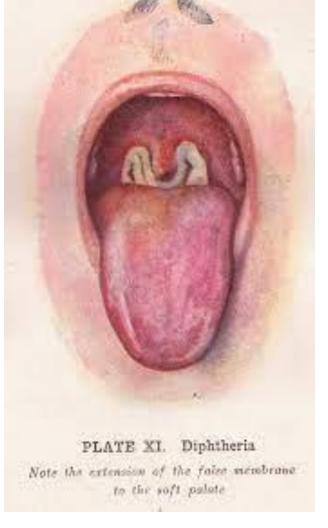
• Corynebacterium diphtheriae is a bacterium that affects mucous membranes of

nose and throat

- Spread by airborne droplets and contaminated items (fomites)
- Toxin produced, which damages tissues
- Risk factors:
  - Unvaccinated
  - Crowded/ unsanitary living conditions







# Diphtheria clinical presentation



- Sore throat, hoarseness
- White or grey patches/ membrane in throat
- Bull neck- enlarged lymph nodes in neck
- Rhinitis (nasal discharge)
- Fever, chills, fatigue

## Complications

- Sloughing of membrane can block airway, suffocation
- Heart damage by toxin
- Nerve damage by toxin
- Fatality rate: 5-10%









## Diphtheria in South Africa



#### **Immunisation**

Diphtheria vaccines introduced into EPI in 1974

#### Administered at

- \*6, 10 & 14 weeks (primary infant series)
- \*18 months (booster)
- School entry/ 6-years (Td)replaced with Tdap in 2024
- 12 years (Td)replaced with Tdap in 2024

- Diphtheria is a Notifiable Medical Condition (NMC) in South Africa
- There have been 50 cases of Diphtheria reported to NMC in South Africa since 2018

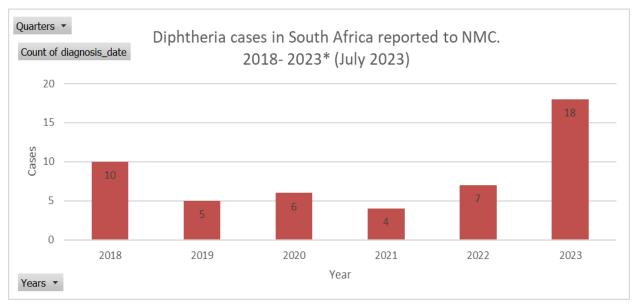
### Disease burden prior to 2018

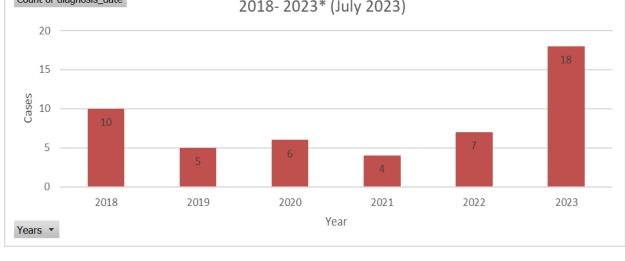
- March to June 2015, a cluster of 15 respiratory diphtheria cases with a casefatality ratio of 27%.
- The 2015 outbreak prompted immediate health promotion activity in the country, including notifications to all healthcare practitioners and laboratories to consider and exclude *C. diphtheriae*.



# Diphtheria in South Africa

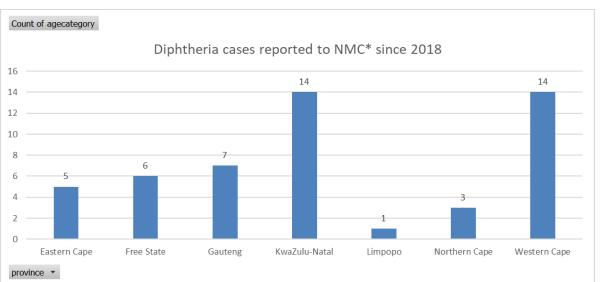


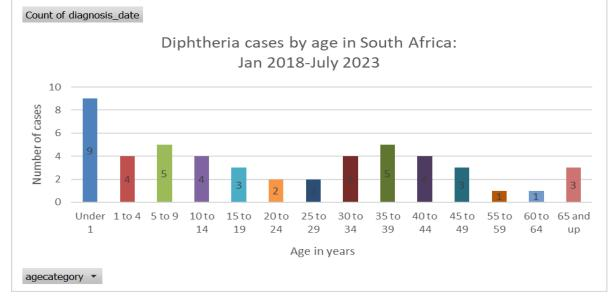






Acknowledgements: S. Nzenze, B. Brummer, NMC, NICD











## **Pertussis**



## **Pertussis**



- Pertussis is an acute respiratory tract infection caused by the Bordetella pertussis bacterium, characterised by paroxysmal coughing (whooping cough)
- Bordetella pertussis, is highly contagious, with a reproductive number of 12 -17(number of people infected per original index case)
- Affects people of all ages, but is of particular concern in young children
  - Young infants (aged <2 months) are most at risk for pertussis-associated complications and death, having the highest rates of:</p>
    - hospitalisation (>90%), pneumonia (15–25%), seizures (2–4%), encephalopathy (0.5–1%)
    - death (0.5–1%)
- During 2004–2008 in the USA, 83% of all pertussis-related deaths were in infants aged ≤3 months
- In a study of pertussis disease in infants aged ≤3 months, the younger the infant, the greater the likelihood of severe disease





#### **Immunisation**

- Pertussis vaccines introduced into EPI in 1974
- Administered at
- \*6, 10 & 14 weeks (primary infant series)
- \*18 months (booster)

#### Disease burden

- Age distribution has shifted toward older children, adolescents, and adults in countries with high vaccination coverage
- Adolescents and adults also represent important conduits of infection to infants

# Shift In Vaccines against Pertussis: wP verses aP

- Safety concerns with whole-cell pertussis vaccines led to the development of acellular pertussis (aP) vaccines
- aP vaccines are associated with fewer serious adverse events than wP-based vaccines (primary series), which may impact adherence to completion of primary series.
- Many countries have shifted from whole-cell to acellular pertussis vaccines





Table 2. Incidence Risk of Pertussis-Associated Hospitalization by Age Group and HIV Status, South Africa®, January 2013 Through December 2016

	Incid	Risk Ratio (95% CI)		
Age Group (y)	All Patients	HIV-infected Patients	HIV-uninfected Patients	HIV infected vs uninfected
<1	228.0 (183.8–278.9)	2116.7 (822.9–4217.2)	212.1 (169.8–262.2)	10.0 (4.7–21.2)
1–4	19.0 (12.9–26.9)	411.0 (213.1-720.3)	11.9 (7.1–18.5)	34.6 (16.8–71.2)
5-24	8.0 (6.0-10.3)	103.5 (76.3-136.3)	1.2 (.5–2.4)	83.9 (40.1-175.2)
25-44	14.4 (11.5-18.0)	48.0 (38.1-59.7)	0	
45-64	10.9 (7.3–15.6)	41.6 (26.2-63.2)	3.4 (1.3-6.7)	12.2 (5.3-28.3)
≥65	28.3 (17.7-44.7)	412.7 (206.4-791.7)	15.0 (7.2-27.6)	27.6 (11.4-66.8)
<5	60.7 (50.4–72.3)	590.3 (351.8-912.4)	52.2 (42.7-63.2)	17.1 (10.5–27.8) <sup>b</sup>
≥5	11.6 (10.0-13.4)	59.6 (50.9-69.7)	1.9 (1.3-2.8)	50.0 (32.2-77.7) <sup>b</sup>
All	17.2 (15.3-19.2)	65.9 (56.7-76.3)	8.5 (7.1–10.1)	30.4 (23.0-40.2) <sup>b</sup>





- Significant increase in pertussis cases detected in the pneumonia surveillance program in 2022 & 2023 compared to the COVID-19 pandemic years (2020/2021).
- Overall 0.1% (2/3778) of patients enrolled into pneumonia surveillance tested positive for pertussis from 1 January to 30 June 2022.
- The increase in detection of pertussis cases started from 1 July 2022, with the detection rate at (3.0%, 239/8053) for the period through 17 June 2023.
- The majority of cases were in children aged < 5 years. Of these, 72.2% (120/165) were children aged < 3 months

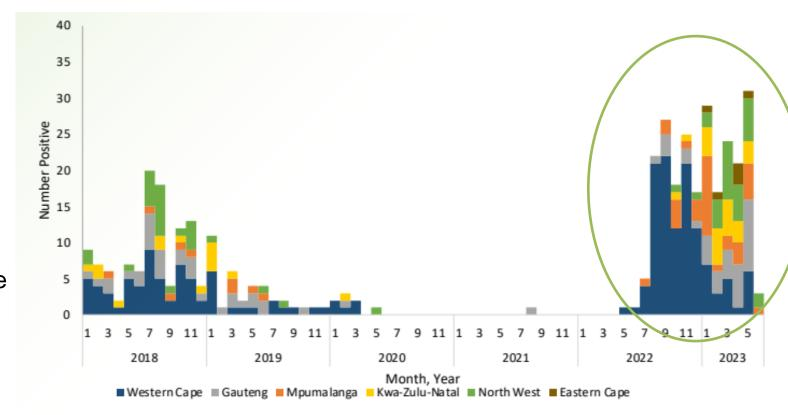
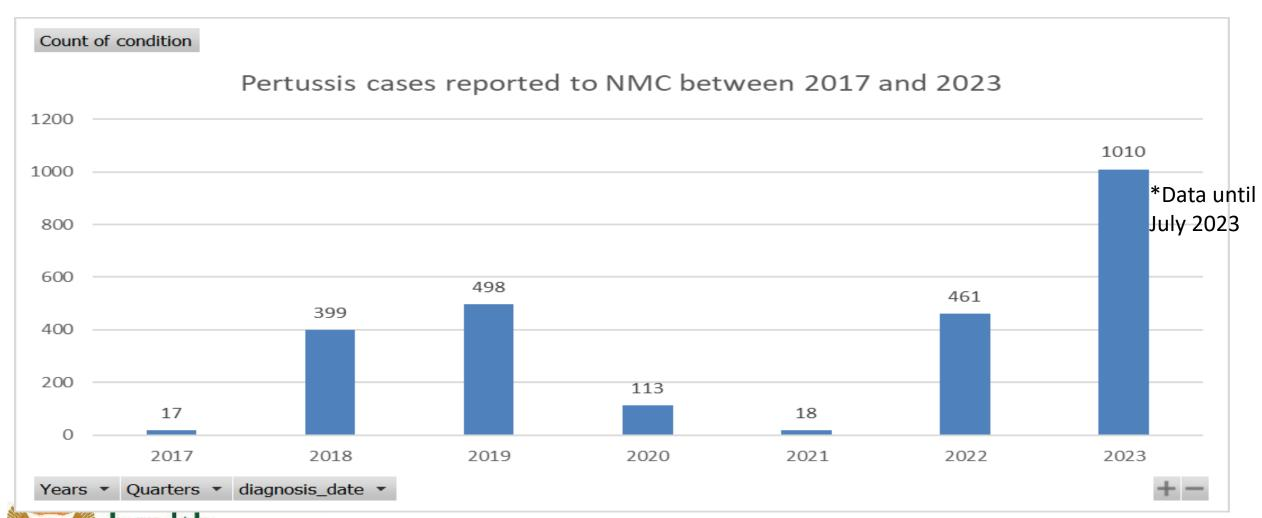


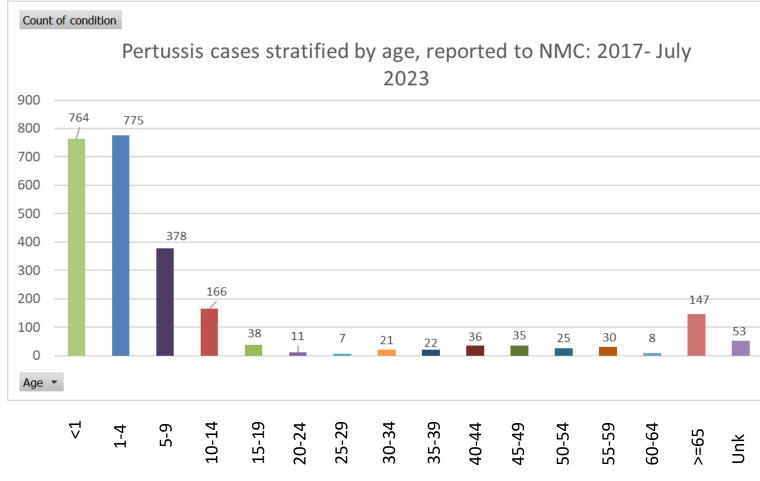
Figure 7. Number of laboratory-confirmed pertussis cases from pneumonia surveillance programme by year, month and province, South Africa 2018-2023











- 2516 pertussis cases reported to NMC between 2017- July 2023
- 764 (30%) in <1 year olds
- 1539 (61%) in <5 year olds</li>



Age in years

# Pertussis-containing vaccines in pregnancy



- Pertussis-containing vaccines included in WHO recommendations for pregnant women since 2015
- CDC first recommended the use of Tdap vaccines during the third trimester of every pregnancy in 2012
- Pertussis-containing vaccines approved for administration to pregnant women since 2019
- SASOG recommendation for Tdap vaccination in pregnancy since 2020.



# Annual Incidence of laboratory-confirmed Cases of Pertussis by Age-group (England and Wales)



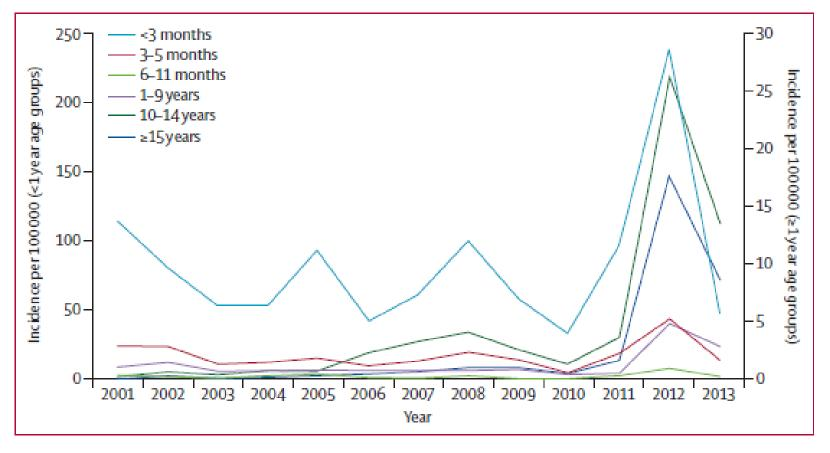


Figure 2: Annual incidence of laboratory-confirmed cases of pertussis by age group Figure shows incidence from 2001 to 2013 in England only.









# **Tdap Vaccine**



# **Tender information for Tdap**

Tender Information	Details
Description	Vaccine, combined tetanus toxoid, reduced diphtheria toxoid and acellular pertussis (adsorbed) per 0.5ml dose, single or multidose vial or pre-filled syringe presentation. For intramuscular administration.
Period	01 Jan 2024-31 Dec 2026
Product code (NSN)	181756185
Product description	Adacel
Price	R139.52
Minimum order quantity	30 vials (3 boxes)







# **Forecasting Tdap**

- ✓ While Td (Tetanus-reduced diphtheria) is being phased out it is considered interchangeable with and Tdap
- There is no need to keep both vaccines in stock
  - ✓ Once your available Td vaccines stock is depleted the new Tdap stock should be order on the new stock code. There is no need to keep both vaccines in stock
- ✓ SVS and NCS will be used to **monitor availability** at all levels and coordinate the phase out of Td and phase in of Tdap

Description	Details
Handling the switch	Monitor SVS
Transming the switch	Order on the new stock code







# **Introducing Adacel**

Description	Details	
Manufacturer	Sanofi	
Composition	Each 0,5 ml dose contains: Tetanus toxoid (T) 5 Lf (not less than 20 IU*) Diphtheria toxoid (d) 2 Lf (not less than 2 IU*) Pertussis toxoid (PT) 2,5 micrograms Filamentous haemagglutinin (FHA) 5 micrograms Pertactin (PRN) 3 micrograms Fimbriae types 2 and 3 (FIM) 5 micrograms Sugar free. (*as per PI - "As lower confidence limit (p = 0,95) of activity measure according to the assay described in the European Pharmacopoeia)	
Schedule	2	
Approved for	<ol> <li>Active booster immunisation for the prevention of tetanus, diphtheria and pertussis (whooping cough) in persons 4 years of age and older, according to local immunisation recommendations.</li> <li>Passive protection against pertussis in early infancy following maternal immunisation during pregnancy.</li> </ol>	
Identification	Fully liquid sterile, uniform, cloudy white suspension for injection.	





# **Introducing Adacel**

Description	Details				
Presentation	Single dose glass vial of 0.5 ml dose				
Pack Size	10 vials				
Diluent required	No				
VVM - present on vial	No				
Type of VVM	30				
Storage temperature	2-8° C				
Light sensitive	Yes				
Aluminium Adjuvant	Yes				
Freeze sensitive	Yes				









# Storage and temperature excursions Adacel

Description	Details				
Front loading fridge	Store on the middle shelf				
Top loading fridge	On the top only. In the upper basket - to keep away from the bottom where it may be exposed to freezing conditions				
Shake test applies	Yes				
Multi-dose vial policy applies	No				
Temperature excursion	Do not freeze. Perform the "shake test" if freezing suspected to determine if the vaccine is safe for use. Refer to Sanofi Quality department if outside normal temp. ranges (ZAQuality@sanofi.com)				
More info on temperature excursions	Contact the EPI/Cold Chain/ Pharmacy Manager & the Supplier				

#### Front loader fridge



#### Top loader fridge

#### **HINT**

Do not expose vaccine to freezing conditions

Use conditioned ice packs
Use correctly prepared coolant
pack

Monitor temperature at all times with a continuous temperature monitoring device.

# Vaccine wastage Tdap

Description	Details
SA acceptable wastage rate	5% for routine immunisation
Buffer	15% for routine immunisation 5% for campaign

Vaccine wastage should be monitored to improve the efficiency and reduce the cost of the vaccination programme.

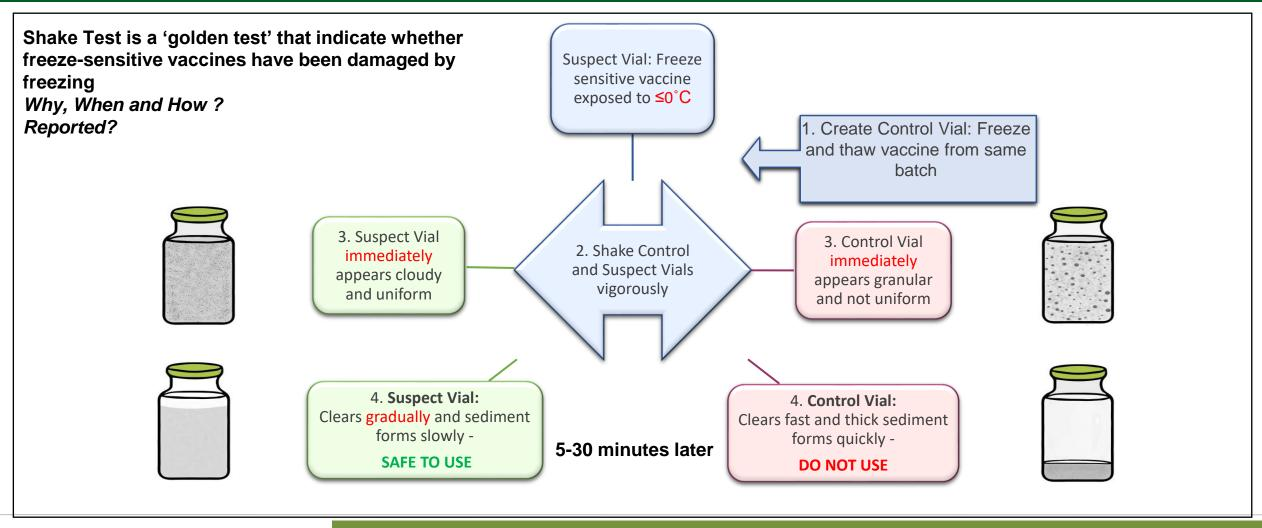
Reducing wastage must never come at the cost of immunizing an individual client







## Shake test





A useful 'tip' to remember which vaccines are sensitive to freezing, is to look for the 'T' in the name of these vaccines, which also applies to the vaccine 'diluent'.

# Immunisation schedule update: Tdap introduction



### 6 and 12 year boosters

- Straight switch from Td to Tdap as per the routine schedule at 6 and 12 years
- Td provided to all learners in Grade 5 in public schools during the HPV campaign (additional booster) will also be switched to Tdap

#### **Maternal vaccination**

- Switch from TT to one dose Tdap.
- Pregnant women will get a dose of Tdap during each pregnancy between 26 weeks and 34 weeks to maximise protection of infants including preterm infants.



# **Updated EPI Schedule**



AGE	VACCINE				
	Bacille Calmette-Guérin (BCG)				
Birth	Oral Polio Vaccine (bOPV) -0				
	Oral Polio Vaccine (bOPV) -1				
	Rotavirus (RV) -1				
6 weeks	Pneumococcal conjugate (PCV10) -1				
	Hexavalent (DTaP-IPV-HepB-Hib) -1				
10 weeks	Hexavalent (DTaP-IPV-HepB-Hib) -2				
	totavirus (RV) -2				
	Pneumococcal conjugate (PCV10) -2				
14 weeks	Hexavalent (DTaP-IPV-HepB-Hib) -3				

health

REPUBLIC OF SOUTH AFRICA

Department:

AGE	VACCINE
6m	Measles/Rubella (MR) -1
9 months	Pneumococcal conjugate (PCV10) -3
12 months	Measles/Rubella (MR) -2
18 months	Hexavalent (DTaP-IPV-HepB-Hib) -4
6 years	Tetanus diphtheria, acellular Pertussis (TdaP) -1
Grade 5 ≥	Human Papilloma Virus (HPV) 1+2
9 years	
12 years	Tetanus diphtheria, acellular Pertussis (TdaP)-2



## Pregnancy vaccination:

Tdap vaccine offered during pregnancy (26 to 34 weeks)

# Updated EPI catch-up Schedule



Vaccino	Age of child	First dose	Interval for subsequent doses				
Vaccine			Second dose		Third dose	Fourth dose	
Bacille Calmette-Guérin	<1 year	Give one dose					
(BCG)	≥1 year	Do NOT give					
Oral Polio Vaccine	<6 months	Give first dose	4 weeks				
(bOPV)	≥6 months	Do NOT give					
Hexavalent (DTaP-IPV- HepB-Hib)	Up to 5 years	Give first dose	4 weeks		4 weeks	12 months (Do not give before child is 18 months old)	
Pneumococcal	<6 months	Give first dose	4 weeks		Give at 9 months of age		
conjugate (PCV)	6-9 months	Give first dose	4 weeks		8 weeks		
conjugate (FCV)	>9 - <24 months	Give first dose	4 weeks		8 weeks		
	2 up to < 6 years	Give one dose					
	<20 weeks	Give first dose	4 weeks				
Rotavirus	20-24 weeks	Give one dose					
	>24 weeks	Do NOT give					
Measles/Rubella (MR)	<11 months	Give first dose	At 12 months		Td and TdaP will be considered interchangeable		
Wiedsies/Kubella (WIK)	≥11 months	Give first dose	4 weeks	- no catch up of TdaP required if child previously received Td  - no catch up of TdaP required if child previously received Td			
Tetanus diphtheria acellular Pertussis (TdaP)	≥6 years	Give first dose	At 12 years	as per EPI schedule One year interval should be observed			

# Immunisation schedule in pregnancy vs BANC plus visit schedule



# Immunisation schedule for pregnant women

- BANC-plus 8-visit schedule
- Tdap to be administered at 26-34 weeks: aligns with BANC-plus visits 3/4/5
- If not administered between 26 weeks to 34 weeks
- Tdap can be administered to the woman from 26 weeks up post delivery

health
Department: Health REPUBLIC OF SOUTH AFRICA

	VISITS							4.
First visit for all women at first contact with clinics, regardless of gestational age. If first visit later than recommended, carry out activities up to that time		2	3	4	5	6	7	8
DATE:								
Approximate gestational age (weeks)	<14	20	26	30	34	36	38	40
Classifying form indicating eligibility for BANC								
History taken				3 1				
Full clinical examination								
Estimated date of delivery calculated							0	
Blood pressure taken								
Maternal height/weight/MUAC							9 9	
Haemoglobin test								
RPR performed							2 1	14
Urine tested for protein, sugar and nitrites								
Rapid Rh performed			ALCOHOLD S		1	income a	S. march	
HIV counselling and testing			Retest	every	12 wee	eks if n	egative	9
ART for HIV-infected women		Viral	load m	onitori	ng as p	er guid	lelines	
Tetanus toxoid given		-				100000000000000000000000000000000000000		35
Iron and folate supplementation provided								12
Calcium supplementation provided								
Information for emergencies given								
Antenatal record completed and given to woman			1		1		8 5	
Asked if fetal movements felt and normal			T	Г	T	1		
TB symptom screen								
Clinical examination for anaemia								
Urine tested for protein								
Uterus measured for growth - twins, IUGR	0						3	7
Instructions for delivery/transport to institution	10 0							
Recommendations for lactation and contraception							(6)	
Detection of breech presentation and referral								
Remind woman to bring antenatal record in labour								
Doctor or senior midwife to review gestational age								
Give hospital visit date at 41 weeks for induction							V 9	
Initials staff member responsible								

## Vaccine administration

### Step 1

- First check for any contraindications or precautions
- Inform the caregiver/ pregnant woman what vaccine they are receiving and allow questions to be asked







# **Vaccine safety Tdap**



Description	Details
Contraindications	<ul> <li>Do not administer the vaccine to anyone with known hypersensitivity, previous allergic reactions or anyone who had a severe or life-threatening allergic reaction to the vaccine or any component of the vaccine.</li> <li>Febrile or Acute Disease: Vaccination must be postponed in cases of moderate or severe febrile and/or acute disease. Low-grade fever does not constitute a contraindication.</li> <li>Neurological disorders: Encephalopathy within 7 days of a previous dose of pertussis-containing vaccine not attributable to another identifiable cause</li> </ul>
Precautions	<ul> <li>Appropriate medical treatment and supervision must always be readily available during immunisation.</li> <li>The decision to administer or delay vaccination due to a current or recent febrile illness depends on the severity of the symptoms and the cause of the disease.</li> <li>Special precautions should be taken in patients with previous Guillain-Barre syndrome, unstable neurological disorders and immuno-compromised patients.</li> <li>For further details consult the package insert.</li> </ul>

# Vaccine safety Tdap - continue



Description	Details
Precautions	<ul> <li>If Guillain-Barré syndrome or brachial neuritis has occurred following receipt of prior vaccine containing tetanus toxoid, the decision to give any vaccine containing tetanus toxoid should be based on careful consideration of the potential benefits and possible risks.</li> <li>ADACEL should not be administered to individuals with progressive or unstable neurological disorders, uncontrolled epilepsy or progressive encephalopathy until a treatment regimen has been established, the condition has stabilised and the benefit clearly outweighs the risk.</li> </ul>
Possible events	<ul> <li>Side effects are mostly mild and transient and may include pain and redness at injection site, tiredness, headache, myalgia, fever, nausea, diarrhoea, vomiting, anorexia, rash, body aches or muscle weakness, sore or swollen joints, tiredness or malaise, chills and axillary lymph node swelling and anaphylaxis.</li> <li>For more information including other less common and more serious side effects, consult the package insert.</li> </ul>



#### Step 2

- Take the vaccine out of the vaccine carrier and remove it from its packaging.
- Check the expiry date, VVM and vial appearance
- Besides freezing, heat exposure can also reduce the vaccine's potency, so the vaccine
  needs to be protected from heat and sun exposure.







#### Step 3

Draw up 0.5 ml with a new 1ml or 2ml syringe;







# Recommended syringe & needle for Reconstitution & administration Tdap

Description	Details				
Reconstitution syringe	Not required				
Reconstitution needle	Not required				
Administration syringe	1ml syringe: 42142609-00003/4/8/22/25 2ml syringe: 42142608-00000/4/34				
Administration needle	Needle Gauge and Length: 22g x 32mm: 42142523-00010 23g x 25mm: 42142523-00009 25g x 16mm: 42142523-00008 Needle length/Age or Age and Weight: Age 4–10 years: 25–32 mm (Thigh) Age 4–18 years: 16 - 25 mm (Deltoid) Woman Aged 19 and older <70kg: 25mm; 70 -90kg: 25-38mm; > 90kg: 38mm				

#### **HINT**

- Never leave a needle in the vial septum (NO PORCUPINES)
- Use the same needle to draw up and administer the vaccine
- Never prefill syringes to store before use (ADMINISTER THE VACCINE IMMEDIATELY)



#### Step 4

- Administer an intramuscular (IM) injection in the non-dominant arm of the vaccine recipient
- All used injection equipment should be placed in a safety box (without recapping), immediately after use.







# Schedule & administration Tdap

Description	Details				
Route & Site of administration	Intramuscularly (IM). Preferably in the deltoid muscle >=4 years: IM. Deltoid muscle (preferred site). Vastus lateralis muscle of anterolateral thigh (alternative site if the deltoid sites cannot be used.)				
Co-administration	In accordance with national recommendations, other live or inactivated parenteral vaccines may be administered simultaneously. Separate injection sites and separate syringes must be used in case of concomitant administration.				
Preparation/ Reconstitution	Fully liquid, no dilution required				
Dose	0.5ml				
Storage after 1st puncture of vial	N/A as single use vial				







#### Step 5

Record dose on Road to Health Booklet, Maternity record and the PHC tick register







#### Step 6

- Indicate to the vaccine recipient what to do if there are any adverse events following immunization
- Indicate when the child should come back for the next injection (i.e. the 6 year old) in the Road to Health Booklet
- For pregnant women record the Tdap dose in the Maternity Case Record







# Recording the Tdap doses

- Tdap should be recorded in the same way as other vaccines in the programme.
- At the service delivery level these are:
  - Road to health booklet
  - PHC tick register
  - Vaccine Stock cards
  - Maternity Case records







# Vaccine safety surveillance cycle in SA



Vaccine Manufacturing Industry



South African
Health Products
Regulatory
Authority (SAHPRA)



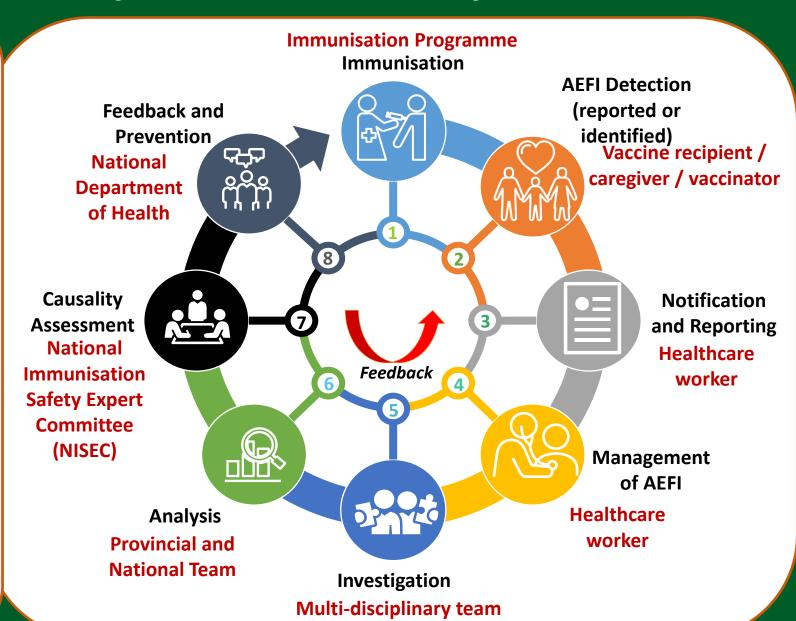
National
Department of
Health (NDoH)




World Health Organization (WHO)



Ministerial
Advisory
Committees on
Vaccines and
Immunisation






**Adverse event** of concern



**Med Safety App** 

## MILD/MINOR **EVENTS Expected**



**SEVERE EVENTS Not expected** 







Fever/ Headache



chills





**Fatigue** 

Muscle aches Nausea

#### **Serious events**


Investigated

- Result in death
- Require inpatient hospitalisation
- Life threatening
- Result in persistent or significant disability/incapacity
- Congenital anomaly/birth defect
- Medically important event or reaction

#### **Non-serious events**

- Need clinical management
- Usually do not result in long-term problems

# **Road to Health Booklet**







Child's Na	me		Child's Date of Birth			
Age	Vaccine	Route & Site	Batch no.	Date given	Signature	
BCG Birth		Intradermal Right arm				
	OPV0	Oral				
	OPV1	Oral				
	Rotavirus 1	Oral				
6 weeks	PCV1	IM Right thigh				
	Hexavalent (DTaP-IPV-Hib-HBV)1	IM Left thigh				
10 weeks	Hexavalent (DTaP-IPV-Hib-HBV)2	IM Left thigh				
	Rotavirus 2	Oral				
14 weeks	PCV2	IM Right thigh				
	Hexavalent (DTaP-IPV-Hib-HBV)3	IM Left thigh				
6 months	Measles 1	S/C Right thigh				
9 months	PCV 3	IM Right Thigh				
12 months	Measles 2	S/C Right arm				
18 months	Hexavalent (DTaP-IPV-Hib-HBV)4	IM Left arm				
6 years	Td	IM Left arm				
12 years	Td	Left arm				
Additional	Vaccinations					
Girls	HPV1	IM Non-				
9 years and older	HPV2	dominant arm				









DE group	Current vaccine	New vaccine
Data element name	Tetanus & diphtheria (Td) at 6 years	Tetanus, diphtheria & acellular pertussis (Tdap) at 6 years
Bulleted definition	Td booster dose given to a child at 6 years of age. The cut- off age is under 9 years	Tdap booster dose given to a child at 6 years of age. The cut-off age is under 9 years
Extended Definition	Td is tetanus plus diluted diphtheria. Do not administer Td for children who are younger than 6 years of age	Tdap is tetanus plus diluted diphtheria plus acellular pertussis. Do not administer Tdap for children who are younger than 6 years of age
Use and Context	Monitors the Expanded Program on Immunisation policy	Monitors the Expanded Program on Immunisation policy
Inclusions	INCLUDE doses given in 'mopping-up' awareness programs; INCLUDE Td doses given routinely; INCLUDE Td dose at 6 years given at schools as part of school health services	INCLUDE doses given in catch-up campaigns to children between 6 and 9 years; INCLUDE Tdap doses given routinely; INCLUDE Tdap dose at 6 years given at schools as part of school health services
Exclusions	EXCLUDE vaccines given as part of a national mass vaccination campaign	EXCLUDE vaccines given as part of a national mass vaccination campaign
Collected by	Clinicians	Clinicians
Collection points	All health facilities & School Health	All health facilities (Clinics, CHCs, Mobiles & hospitals) & School Health
Tools	PHC Comprehensive Tick Register	PHC Comprehensive Tick Register, Hospital paediatric registers & School Health registers
DE GROUP	CURRENT VACCINE	NEW VACCINE

DE group	Current vaccine	New vaccine
Data element name	Tetanus & diphtheria (Td) at 12 years	Tetanus, diphtheria & acellular pertussis (Tdap) at 12 years
Bulleted definition	Td booster dose given to a child at 12 years of age. The cut-off age is under 14 years	Tdap booster dose given to a child at 12 years of age. The cut-off age is under 14 years
Extended Definition	Td is tetanus plus diluted diphtheria. Do not administer Td for children who are younger than 6 years of age	Tdap is tetanus plus diluted diphtheria plus acellular pertussis. Do not administer Tdap for children who are younger than 6 years of age
Use and Context	Monitors the Expanded Program on Immunisation policy	Monitors the Expanded Program on Immunisation policy
Inclusions	None	INCLUDE doses given in catch-up campaigns to children between 12 and 14 years; INCLUDE Tdap doses given routinely at 12 years; INCLUDE Tdap dose at 12 years given at schools as part of school health services
Exclusions	None	EXCLUDE vaccines given as part of a national mass vaccination campaign
Collected by	Clinicians	Clinicians
Collection points	All health facilities & School Health	All health facilities (Clinics, CHCs, Mobiles & hospitals) & School Health
Tools	PHC Comprehensive Tick Register	PHC Comprehensive Tick Register, Hospital paediatric registers & School Health registers
Tools	PHC Comprehensive Tick Register & Maternity registers	

DE Group	Expanded Program on Immunisation (NEW Data Element)
Data Element Name	Tdap dose at 26 to 34 weeks of gestational age.
Bulleted Definition	Tdap booster dose given to a pregnant woman at 26 to 34 weeks of gestational age. Include doses given after 34 weeks during pregnancy
Extended Definition	Tdap is tetanus plus diluted diphtheria plus acellular pertussis. The woman will receive one dose in each pregnancy at 26-34 weeks gestational age.
Use and Context	Monitors protection of pregnant and newborns against tetanus, diphtheria and pertussis infections. Vaccines given as part of mass vaccination campaigns should not be counted here
Inclusions	INCLUDE catch-up doses given after 34 weeks DURING pregnancy
Exclusions	EXCLUDE doses given during post natal period EXCLUDE doses given as part of a national mass vaccination campaign
Collected by	Clinicians
Collection points	All facilities conducting ante natal services

PHC Comprehensive Tick Register & Maternity registers

Monthly

Frequency

Tools

## INTERIM EPI REGISTER FOR NEW VACCINES

					EPI NEW	VACCIN	E REGIST	ER			
Facility Name											
Consulting	Room	:									
<u> </u>	Mon		January		Year					2024	
Date	No.	File NO.	NAME	AGE	HBV (0) dose	MR 1st dose	MR 2nd dose	Tdap dose at 6 years	Tdap dose at 12 years	Tdap dose at 26 to 34 weeks of gestational age	
	1										
	2										
	3										
	4										
	5										
	6										
	7										
	8										
	9										
	10										
	11										
	12										
	13										
	14										
	15										
	16										
	17										
	18										
	19										
	20										
	•										
Compiled by:			Signature				Date				
Verified by Operational Manager:											

- The interim register will be used from January to March 2024
- From April 2024, the new data elements will be included into all data tools (PHC tick register, Hospital registers, etc.,)

# **THANK YOU**





